# TRENDS IN DELINQUENCIES AND FORECLOSURES IN CENTRAL CALIFORNIA

January 2010

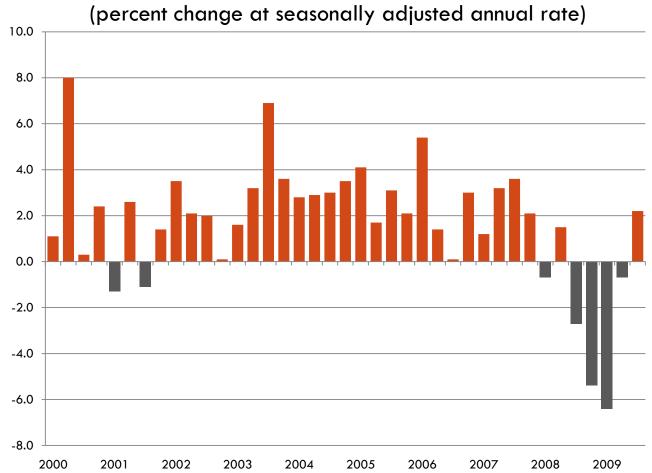
#### National Trends

- Signs that the economy is starting to grow and move out of the recession
  - □ GDP positive for the first time since start of 2008
- Major weaknesses still exist in the housing, labor, and credit markets
- Foreclosures continue to rise
  - Although the HAMP program has succeeded in reaching 728,408 distressed borrowers (as of November 2009), few of these modifications have been made permanent and scale still falls significantly short of need.

### National Trends

# GDP Shows Positive Growth in 3rd Quarter 2009



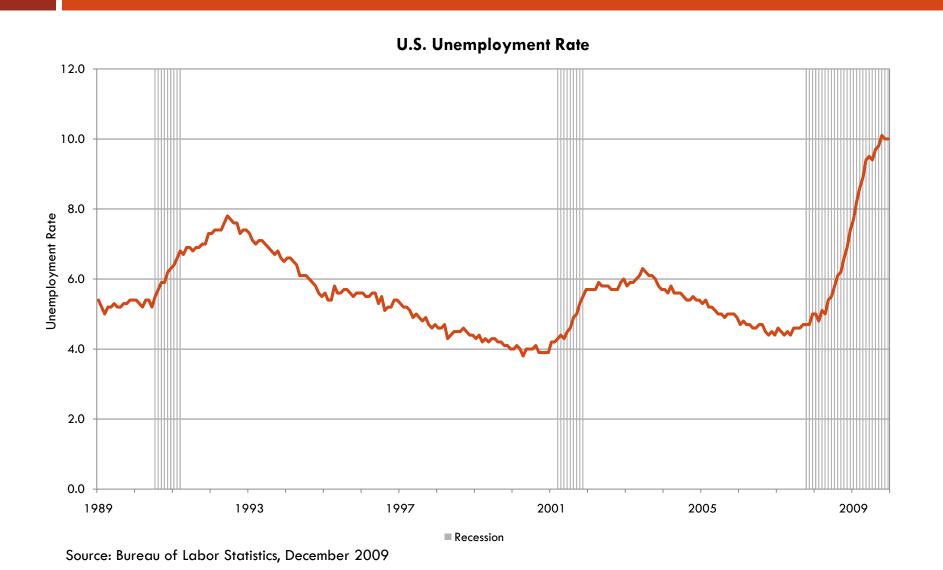


Source: Bureau of Economic Analysis

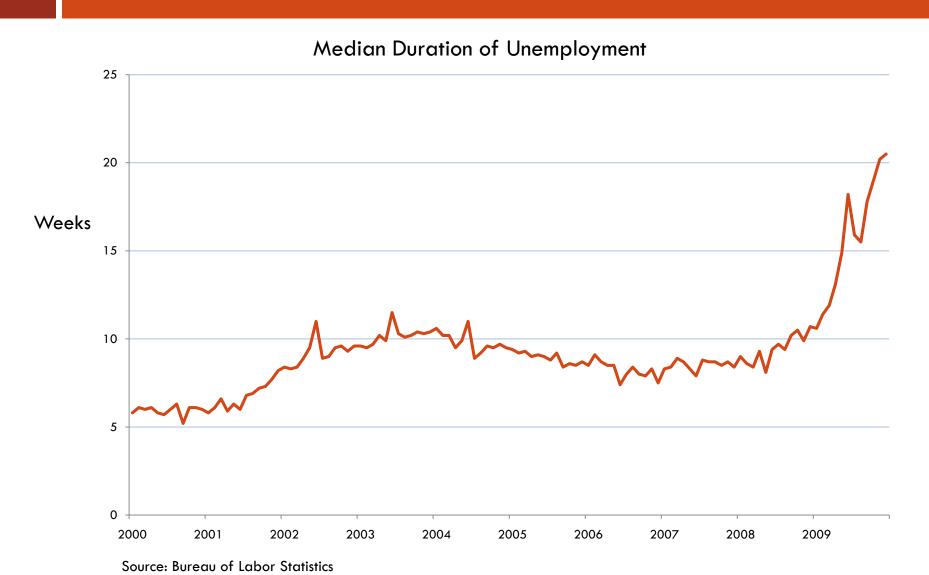
GDP % change based on

chained 2005 dollars

#### Weakness in Labor Market Grave Concern



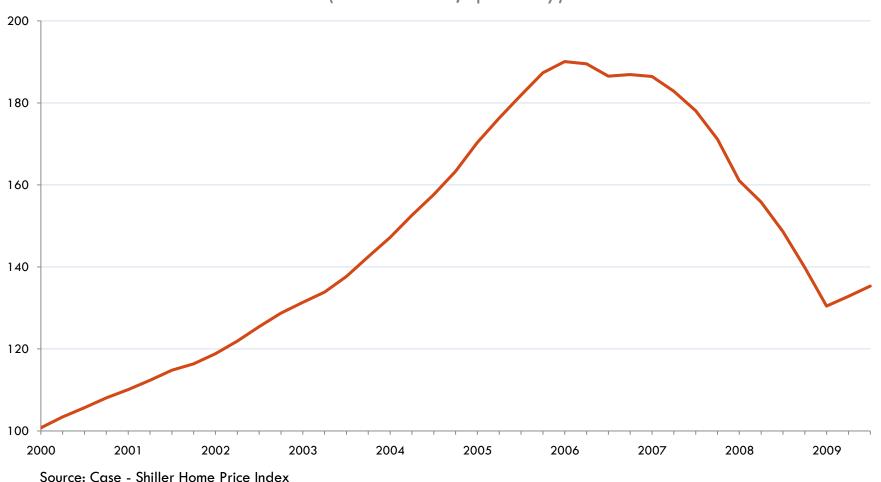
### Dramatic Increase in Duration of Unemployment



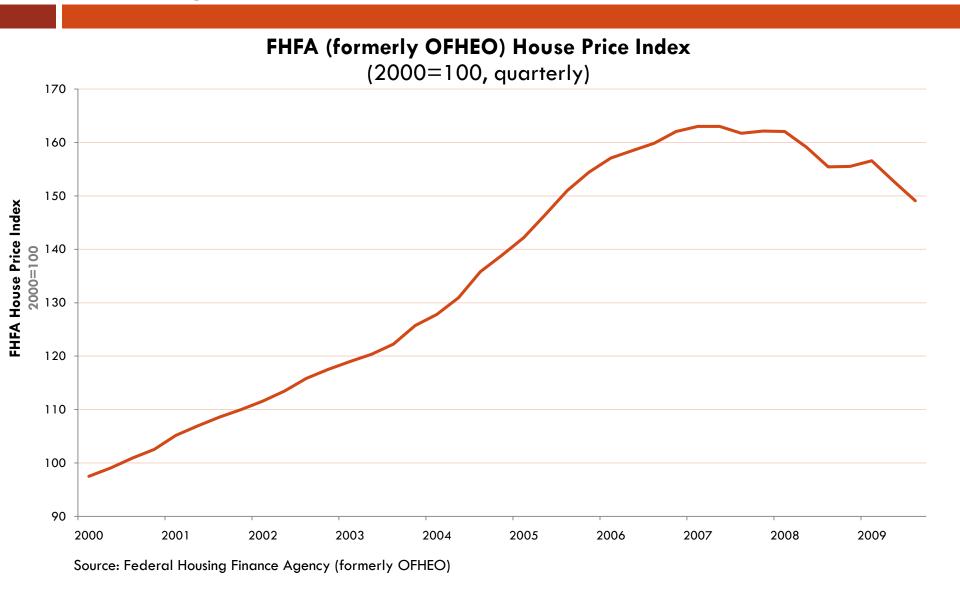
# Case-Shiller Shows Continued Uptick in House Prices in 3<sup>rd</sup> Qtr 2009

#### **Case-Shiller National House Price Index**

(2000 = 100, quarterly)



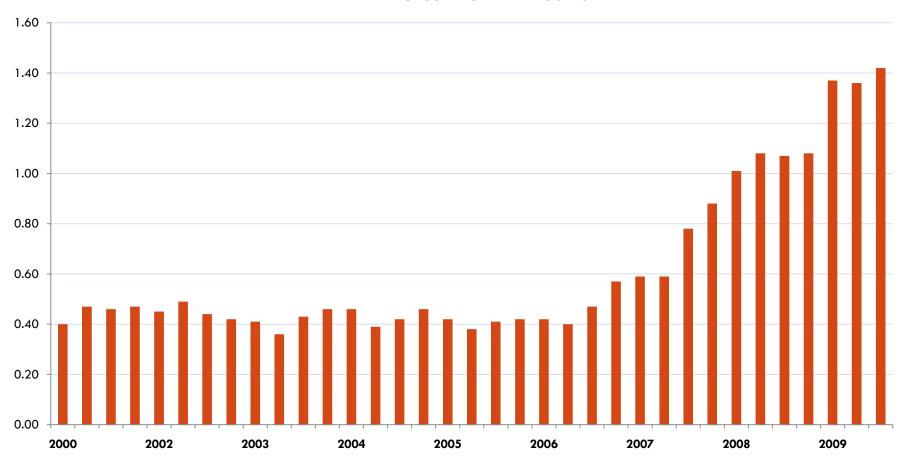
# FHFA Shows Continued Declines, Reflecting Activity at Lower End of Market



#### National Foreclosure Rate Remains High

#### **National Foreclosures Starts**

**Percent of All Loans** 

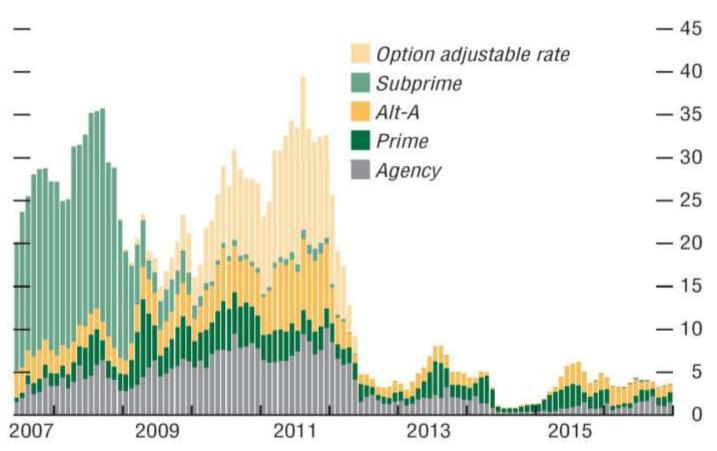


Source: Mortgage Bankers Association, National Delinquency Survey

# Concern that Upcoming Resets will Continue to Drive New Foreclosures

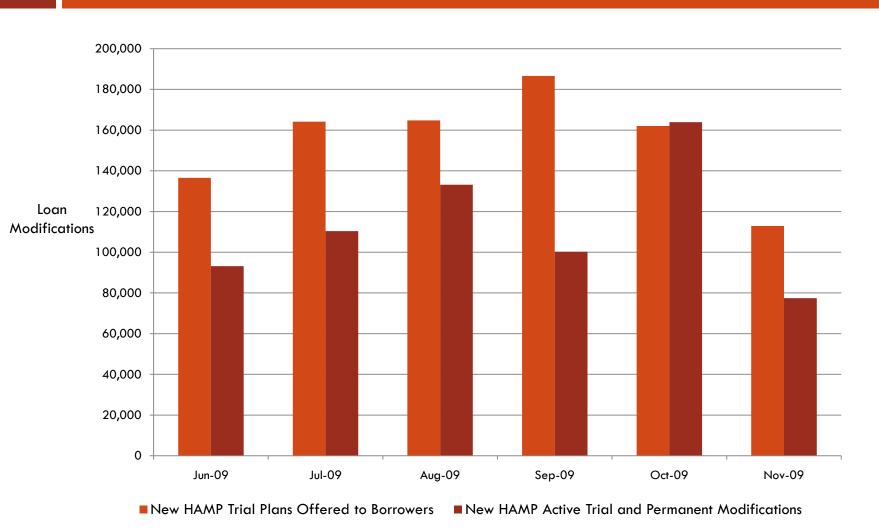
#### **Monthly Mortgage Rate Resets**

(first reset in billions of US dollars)



Source: Credit Suisse: Assessing Risks to Global Financial Stability, p. 8. http://www.imf.org/external/pubs/ft/gfsr/2007/02/pdf/chap1.pdf

# Loan Modifications: Home Affordable Modification Program

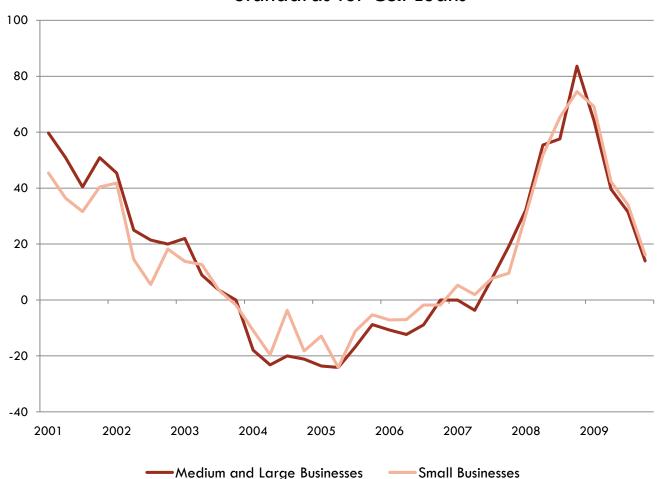


Source: HAMP Service Performance Report Through Nov. 2009: http://www.financialstability.gov/docs/MHA%20Public%20121009%20Final.pdf

## Although there are Signs of Improvement, Small Businesses Still Face a Tightened Credit Market

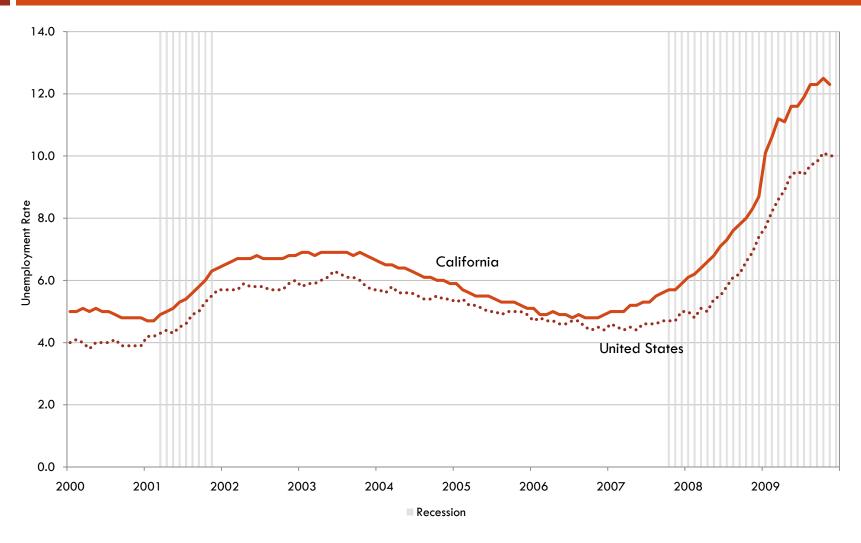
#### Senior Loan Officer Opinion Survey on Bank Lending:

Net Percentage of Domestic Respondents Tightening
Standards for C&I Loans



### California Trends

#### Unemployment Rate Remains Very High

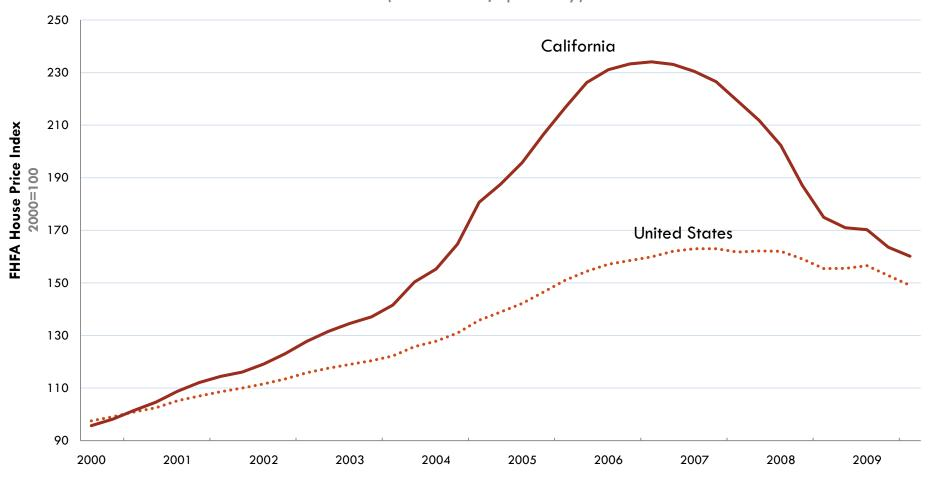


Source: Bureau of Labor Statistics

### California Has Seen Significant and Steep Decline in House Prices

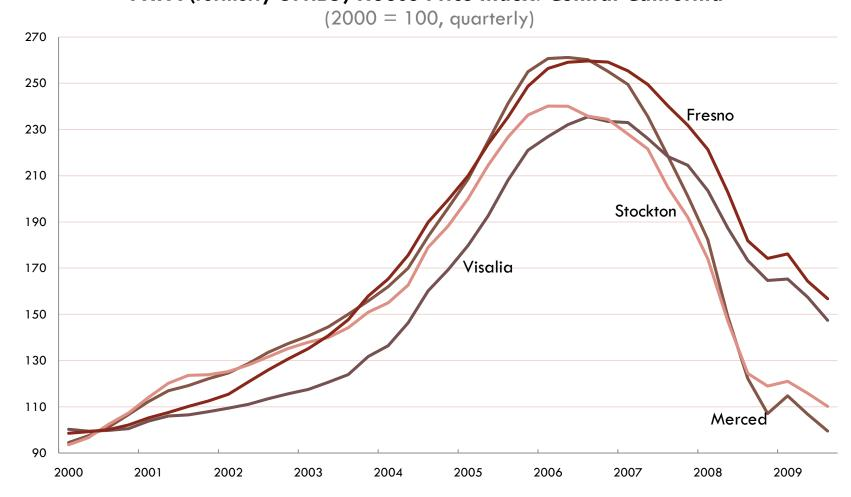
#### FHFA (formerly OFHEO) House Price Index

(2000=100, quarterly)



Source: Federal Housing Finance Agency (formerly OFHEO)



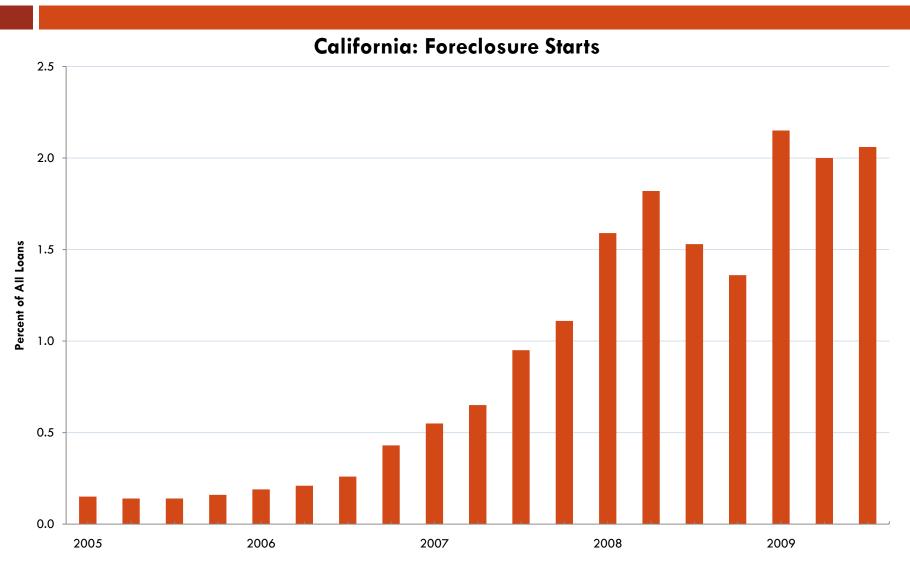


Source: Federal Housing Finance Agency (formerly OFHEO)

FHFA House Price Index

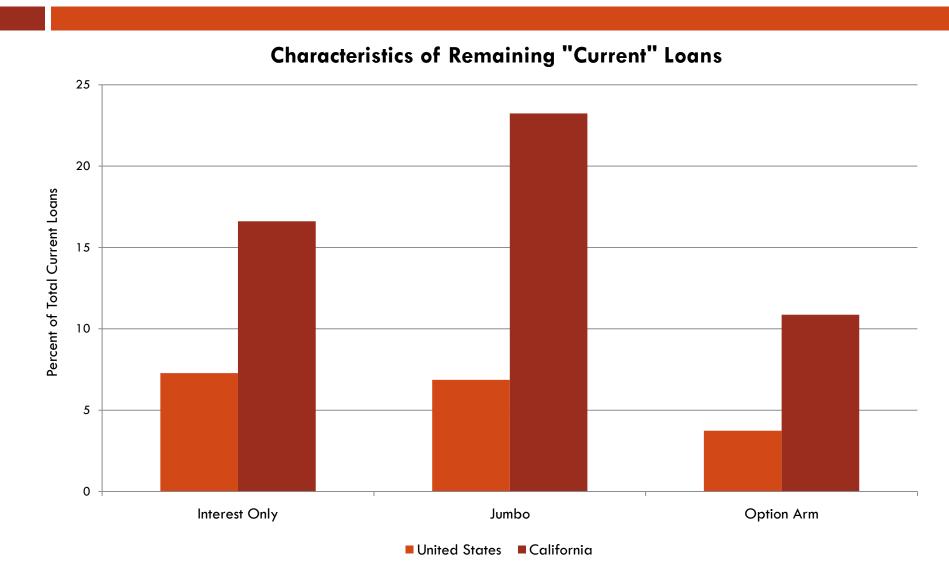
2000=100

#### California Foreclosure Starts Seem to be Leveling Off



Source: Mortgage Bankers Association, National Delinquency Survey

### Growing Concerns over Sustainability of Loans with Payment Options (in subprime, prime and Alt-A markets)

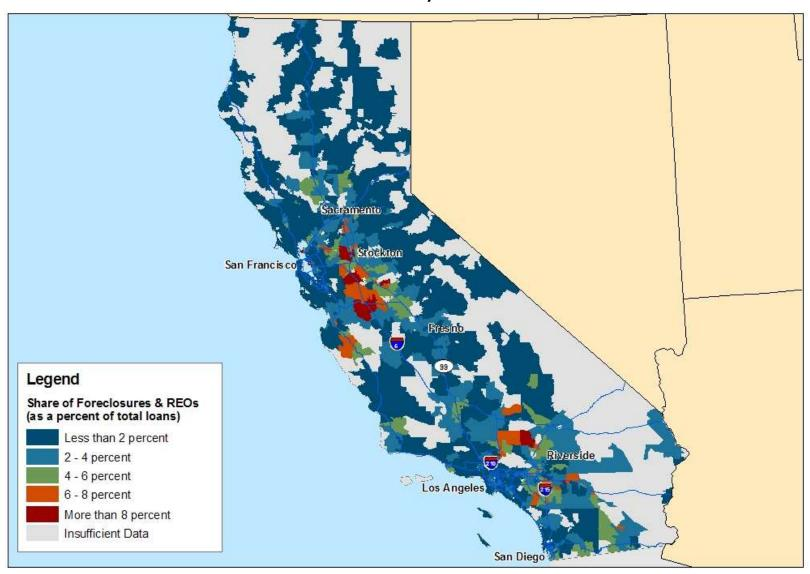


### State & Local Data Maps

#### California Data Maps

#### **Areas Affected by Concentrated Foreclosures**

February 2008

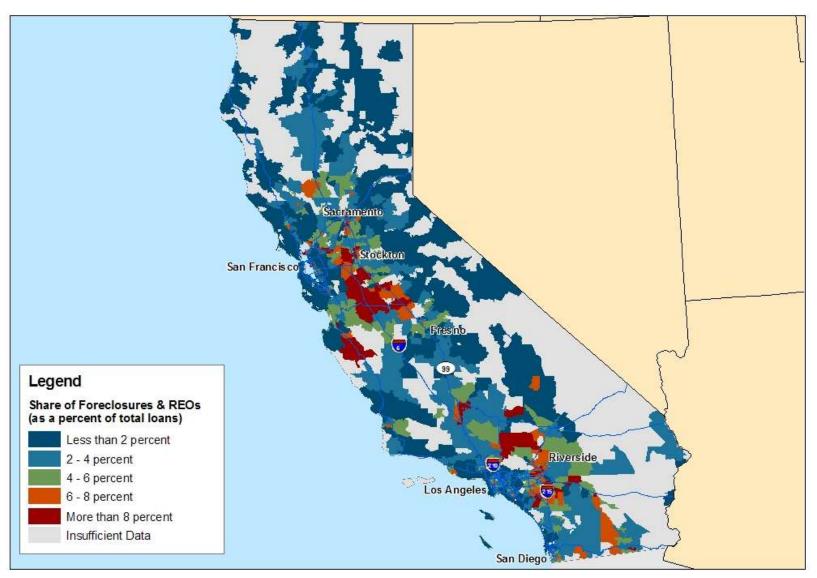


Source: Lender Processing Services Inc. Applied Analytics

#### California Data Maps

#### **Areas Affected by Concentrated Foreclosures**

November 2008

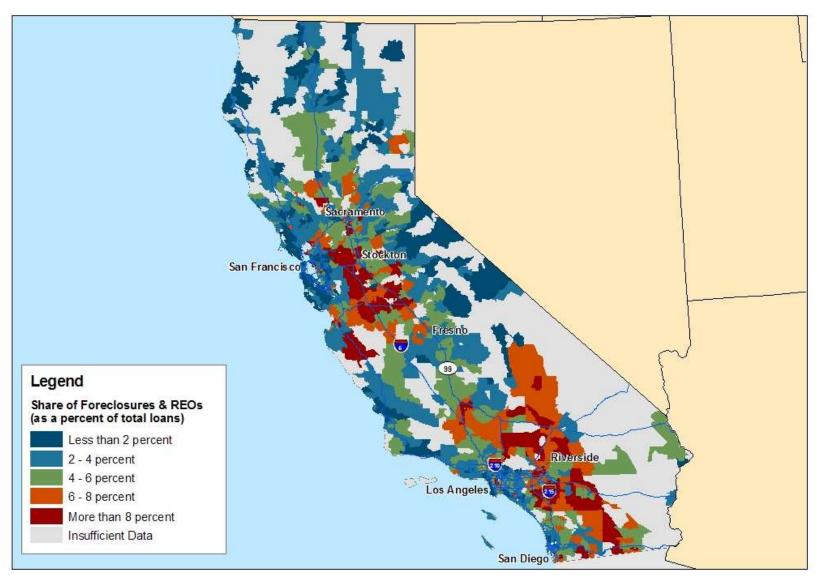


Source: Lender Processing Services Inc. Applied Analytics

#### California Data Maps

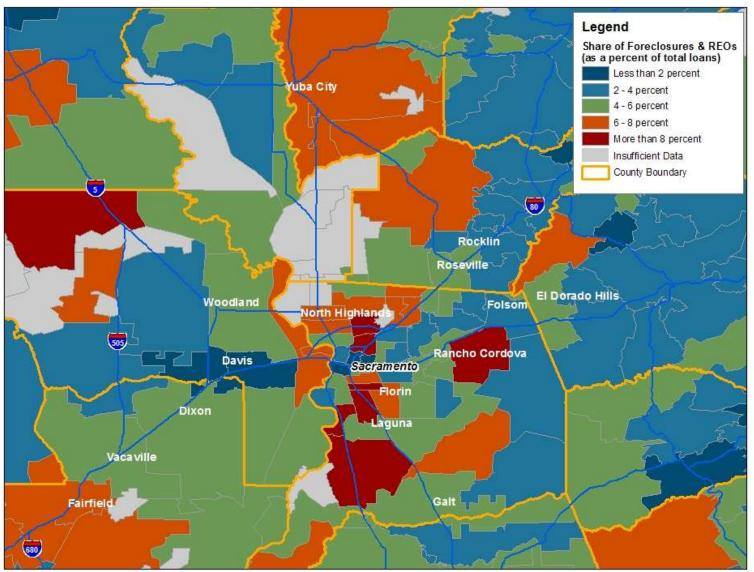
#### **Areas Affected by Concentrated Foreclosures**

November 2009

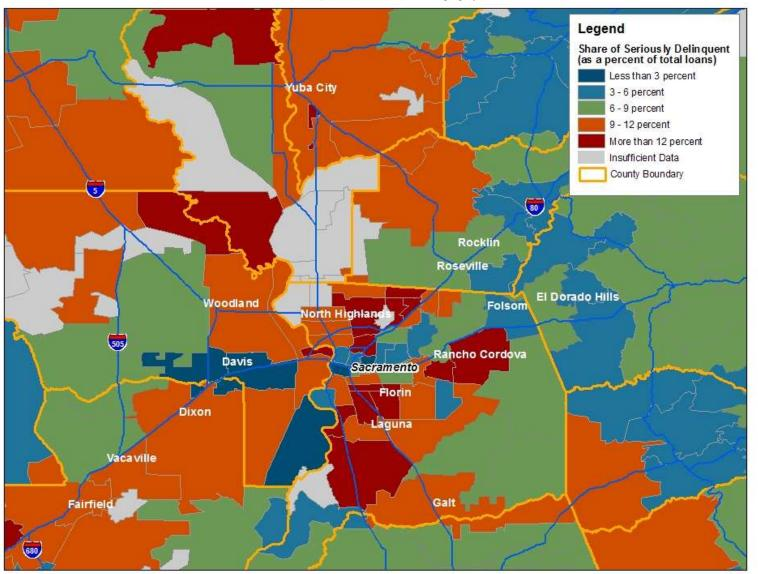


Source: Lender Processing Services Inc. Applied Analytics

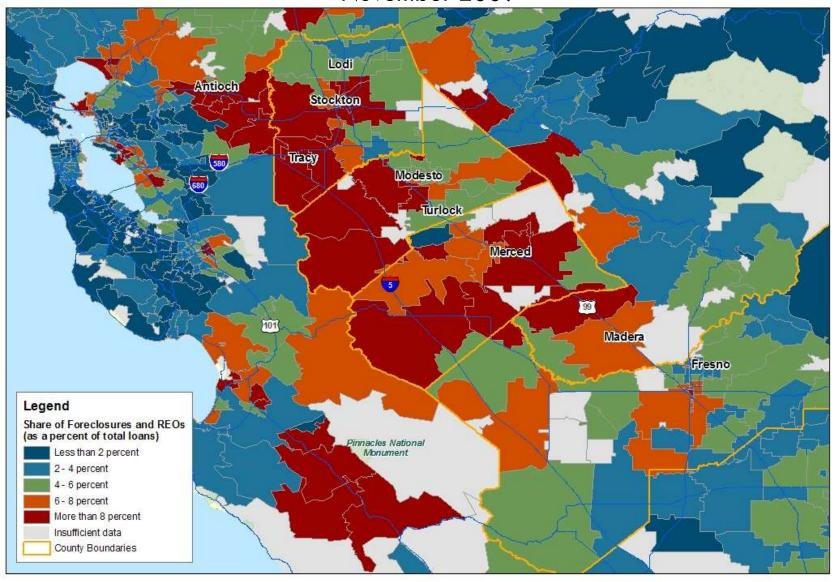
#### **Areas Affected by Concentrated Foreclosures**



#### **Areas at Risk of Additional Foreclosures**

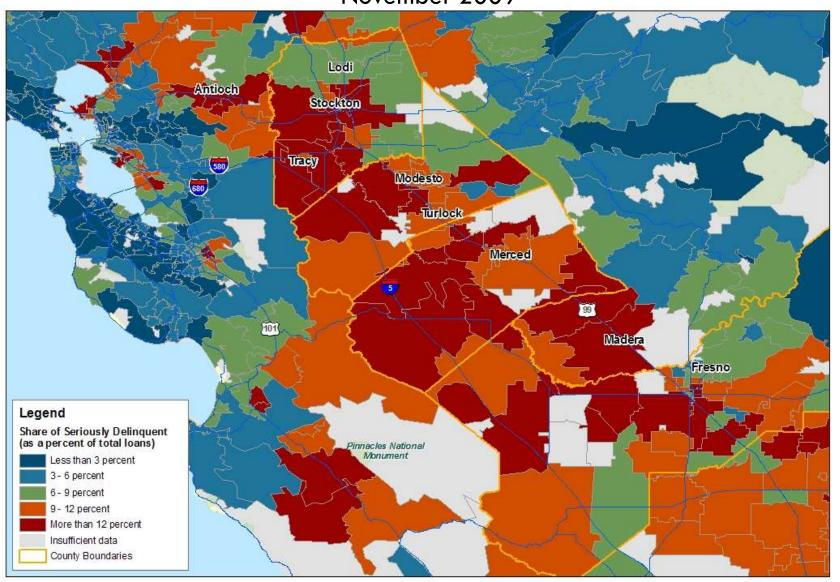


#### **Areas Affected by Concentrated Foreclosures**



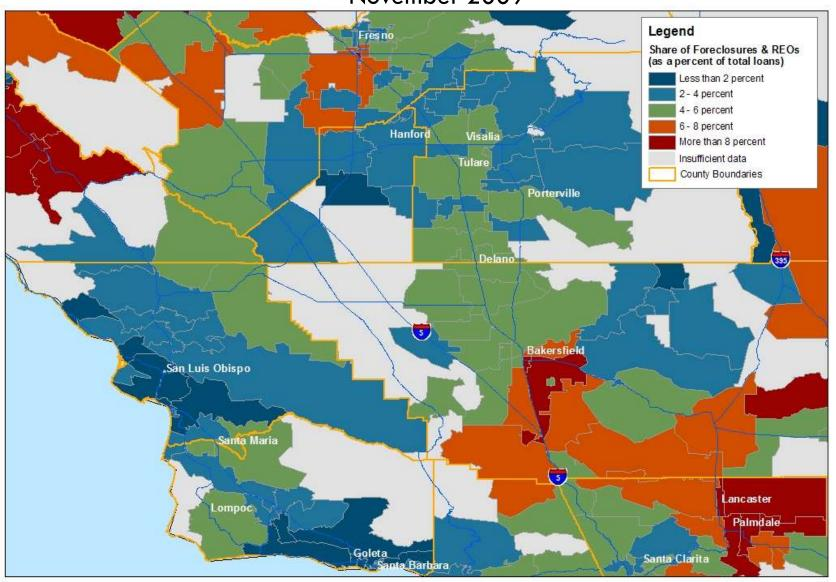
#### San Joaquin Valley Data Maps

#### **Areas at Risk of Additional Foreclosures**



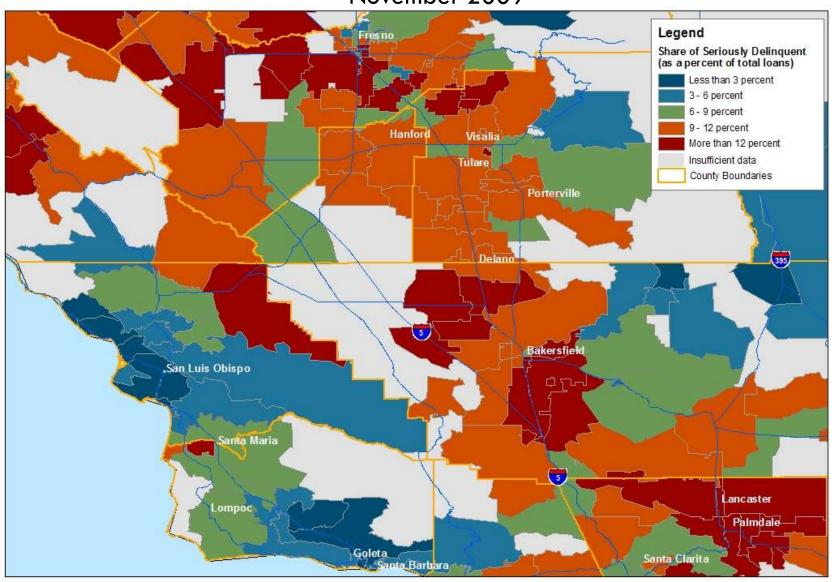
#### Southern Central California Data Maps

#### **Areas Affected by Concentrated Foreclosures**



#### Southern Central California Data Maps

#### **Areas at Risk of Additional Foreclosures**



### Conclusions

#### Continued Need for Foreclosure Prevention

- Important to reach borrowers with 'preventable' foreclosures
  - Borrower Outreach Events
    - Create a foreclosure prevention workbook -- for an example see Arizona's:
      <a href="http://www.pima.gov/current/2008">http://www.pima.gov/current/2008</a> November%20English%20Workbook.pdf
  - Making Homes Affordable
    - Federal program provides both loan modification and refinance options
    - Online form available that allows borrowers to assess if they qualify for the program
      - http://makinghomeaffordable.gov/eligibility.html

### Preventing Foreclosure Scams

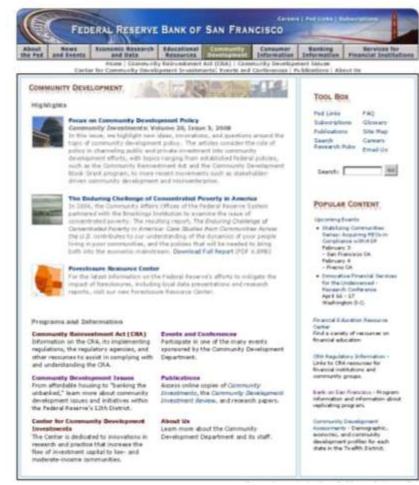
- Foreclosure scams are proliferating, especially in markets with investor interest
  - Some counties are sending notices to all delinquent borrowers to warn them about foreclosure scams
  - Free media kit available from the Federal Reserve which includes a PSA and other resources: <a href="http://www.federalreserveeducation.org/pfed/mediakit.cfm">http://www.federalreserveeducation.org/pfed/mediakit.cfm</a>
  - NeighborWorks PSA: <a href="http://www.youtube.com/nwpad">http://www.youtube.com/nwpad</a>
- Other 5 Tip brochures and resources available from the Federal Reserve
  - http://www.federalreserve.gov/consumerinfo/fivetips.htm

### Stabilizing Communities and Helping Families After Foreclosure

- Develop service delivery and resources for families who go through foreclosure
  - Rental housing assistance
  - Credit repair
  - Minimizing disruption for children (e.g. allowing them to finish the school year in their old school)
- Minimize negative spillover effects of vacant properties on surrounding neighborhood
  - Ensure servicer maintenance of REOs
  - Work with lenders/servicers to acquire and rehab foreclosures for affordable housing

## For More Information: FRBSF Community Development Website

- Links to other resources and research on foreclosure trends and mitigation strategies
- All publications,
   presentations available on our website
- Conference materials also posted shortly after events



http://www.frbsf.org/community/