

Government Spending Measuring Federal Expenditures

Date last updated: December 8, 2017

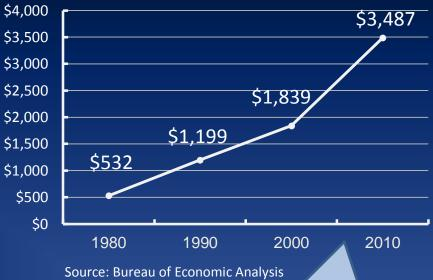
Federal Reserve Bank of San Francisco Education & Outreach

Government Spending – Did You Know?



Federal Government Current Expenditures

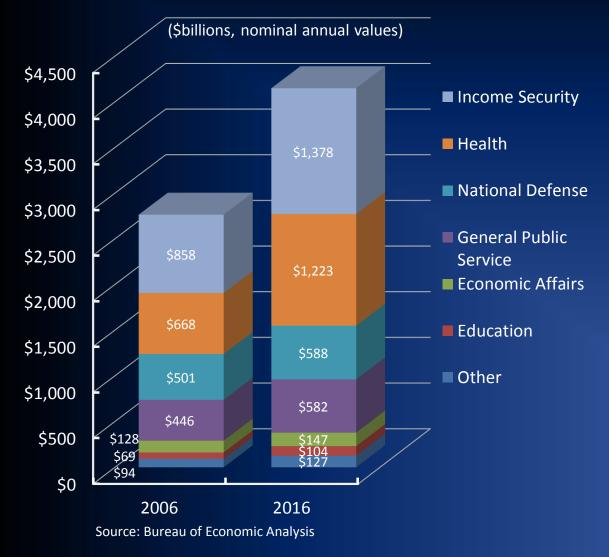




Nominal government spending has grown over time. Its value in 2000 was more than triple that in 1980.

DATAPOST

Government Spending by Function 2006 vs. 2016



Together, income security and national defense account for almost 50% of all federal spending.

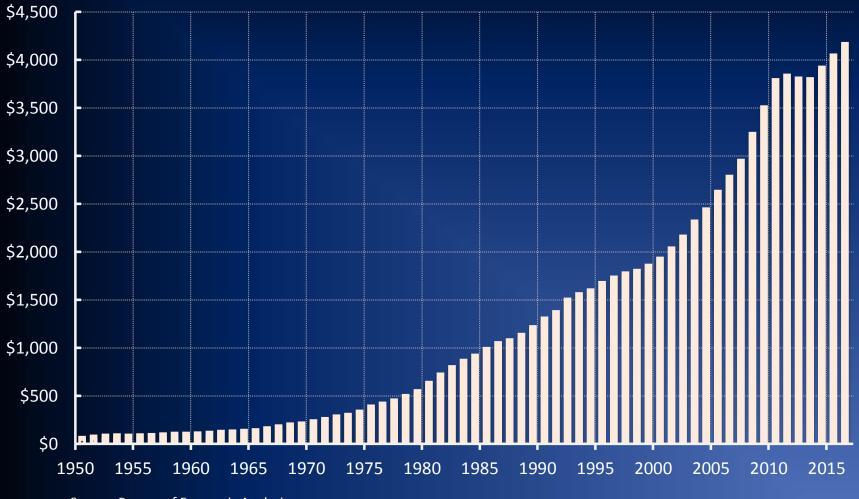
Nominal spending on health increased 83% between 2006 and 2016.

Overall, nominal federal spending increased 50% between 2006 and 2016.



Federal Government Current Expenditures

Nominal annual values (\$billions) through 2016



Source: Bureau of Economic Analysis



What Do You Think?

- In general, how did spending on education in 2006 compare to 2016? (See slide 3)
- What was total government spending in 2006? In 2016? (See slide 3)
- 3. What percentage of federal spending went to education in 2006? In 2016? (See slide 3)
- 4. What was the largest category of government spending in 2006? In 2016? (See slide 3)

