## The Second Phase of Global Liquidity and Its Impact on Emerging Economies

## **Hyun Song Shin**

The term "global liquidity" is often invoked by emerging market policymakers to denote the global factor that drives cross-border spillovers in financial conditions and credit growth. The term is often used in connection with monetary policy spillovers from advanced economies.

However, global liquidity is not a term that would receive universal acknowledgment among researchers as being a meaningful concept. The vagueness of the word "liquidity," as well as its intellectual baggage associated with past academic disputes concerning the role of monetary aggregates in macroeconomics, means that many listeners have already erected barriers to whatever comes next in the conversation. That said, the recent Bank for International Settlements report on global liquidity (BIS 2011, known as the "Landau report") and the International Monetary Fund's work on the topic, both at the behest of the Group of 20, have put the term "global liquidity" into the titles of official documents, and so it does appear that the term is here to stay.<sup>1</sup>

For the benefit of defining the issues more clearly, it is useful to distinguish between two phases of global liquidity. The first phase, starting roughly in 2003 and lasting until the 2008 crisis, had global banking at its center, and the central theme was the transmission of looser financial conditions across borders through the acceleration of banking sector capital flows. The global factor that explains comovements in financial conditions across geography and sectors in this context is the leverage of the global banks. This topic has been covered extensively (especially in the context of the European crisis), and so I will not dwell on it today.<sup>2</sup>

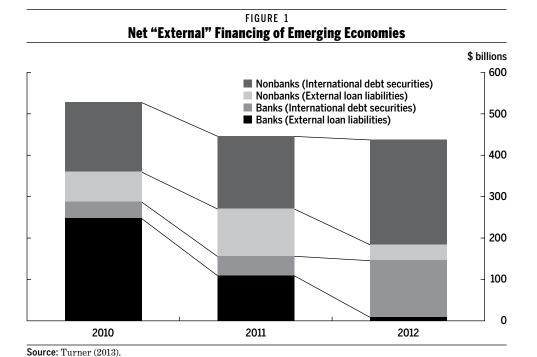
More relevant today is what I would classify as the second phase of global liquidity, which started around 2010. In this second phase, the main stage is the bond market, especially the market for emerging market debt securities that

**Author's note:** I thank Claudio Borio, Dietrich Domanski, Ingo Fender, Masazumi Hattori, Dong He, Philip Turner, and Jing Yang for comments.

are open to international investors. As for the main players, the global banks have increasingly given way to asset managers and other "buy side" investors who have global reach. The transmission of financial conditions across borders has taken the form of "reaching for yield," the decline of risk premiums for debt securities and the explosion in issuance of international debt securities that has ensued in order to satisfy the demand.

Figure 1 summarizes the shift from banks to the bond market since 2010. The chart uses BIS banking and securities statistics and is taken from Turner (2013). The bottom two sections of the bars both refer to borrowing by emerging market banks. The top two sections of the bars refer to borrowing by nonbanks. The numbers are net financing amounts each year, and hence denote increases in the amounts outstanding. Notice how the bottom black section shrinks rapidly across the years, indicating that the capital flows from global banks to emerging market banks have slowed to a trickle. In its place, emerging market banks have increased their debt securities issuance. For nonbanks, the growth in net issuance of international debt securities has been even more dramatic.

Notice that in the legend for Figure 1, the word "external" is in quotation marks. This is because the international debt securities numbers in Figure 1 are based on the *nationality* of the borrower, rather than the usual practice



Residence

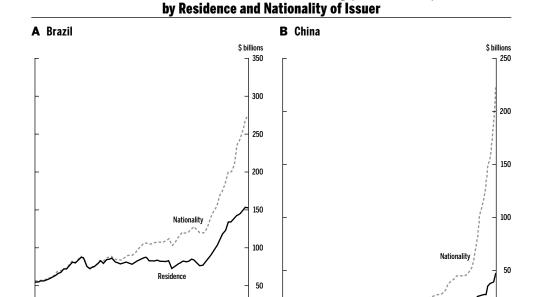
11

07

of basing the classification on the *residence* of the borrower. If an emerging market corporate borrower issues U.S. dollar-denominated bonds through its London subsidiary, the usual locational definition would treat the bonds as the liability of a U.K. entity. However, the emerging market company will manage its finances by reference to its consolidated balance sheet. Thus, in order to explain the behavior of the emerging market company, it is important to consider the consolidated balance sheet and take account of debt securities issued offshore.

The offshore issuance of debt securities by emerging market firms has proceeded at a great pace in recent years, as documented in the recent BIS Quarterly Review (McCauley, Upper, and Villar 2013). As an illustration, Figure 2 plots the international debt securities outstanding of borrowers from Brazil and China, plotted by residence and by nationality. The difference between the nationality and residence series is accounted for by the offshore issuance of international debt securities. The difference remained small until after the global financial crisis, but since has widened dramatically. We can also see from

> FIGURE 2 **International Debt Securities Outstanding (All Borrowers)**



95

99

03

00 02 Λ4

98

08 10 12

Source: Bank for International Settlements securities statistics Table 11A and 12A.

the scale of the charts that the outstanding amounts are large. McCauley, Upper, and Villar (2013) note that most of the offshore issuance has been in U.S. dollars, so that emerging market corporates have become much more sensitive to U.S. interest rates and the fluctuations in exchange rates vis-à-vis the U.S. dollar.

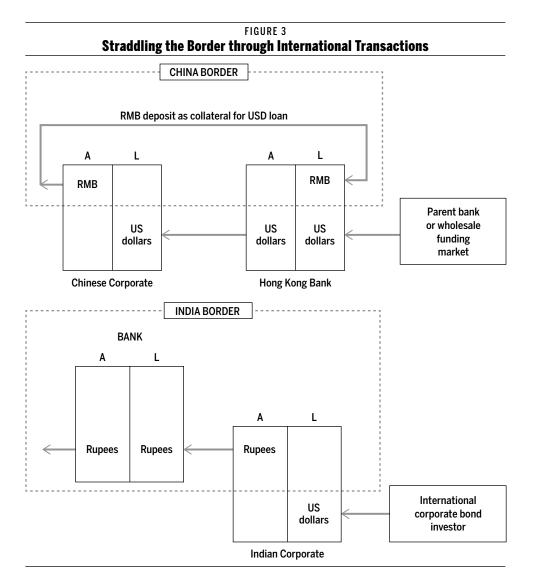
The weight of corporate bond issuance in offshore locations sheds light on a recent puzzle. The challenge has been to reconcile what appears to be the small net external debt position of many emerging economies (measured in the usual residence terms) with the apparently disproportionate impact of tighter global monetary conditions on their currencies and financial markets.<sup>3</sup> One piece in the puzzle may be the role of nonfinancial firms that operate across borders. When corporate activity straddles the border, measuring exposures at the border itself may not capture the strains on corporate balance sheets.

Figure 3 depicts two instances in which the true external exposures of firms with cross-border activities may not be captured in the residence-based statistics. The top panel shows a Chinese corporate with a Hong Kong office that borrows in U.S. dollars from a Hong Kong bank, and deposits renminbi (RMB) in the China office of the bank as collateral. This is just like the old London Eurodollar currency swap transactions of the 1960s and '70s, which work like a straight collateralized loan. The bottom panel shows an Indian corporate that borrows in U.S. dollars through its London subsidiary and defrays the group's costs using the dollars, but that then accumulates rupees instead at headquarters. The rupees are then held as time deposits in a local bank in India. In both instances, the firm has engineered a currency mismatch. In effect, the firm has taken on a carry trade position, holding cash in local currency financed with dollar liabilities.

One motive for taking on such a carry trade position may be to hedge U.S. dollar receivables. Alternatively, the carry trade position may be motivated by the prospect of financial gain if the domestic currency is expected to strengthen against the dollar. Whatever the motivation, the corporate treasurer who takes the consolidated balance sheet into account will care about fluctuations in the exchange rate as well as the U.S. dollar borrowing costs.

In this way, the second phase of global liquidity has resulted in a combination of forces that has increased the vulnerability of emerging economies to a reversal of permissive financial conditions. There are three elements:

 Yields on emerging market debt securities in local currency have fallen in tandem with those of advanced economies and have shown increasing tendency to move in sync with those of advanced economy bonds (Mivajima, Mohanty, and Chan 2012, and Turner 2013).



- Offshore issuance of corporate bonds in foreign currency has resulted in currency mismatch on the consolidated balance sheets of emerging market firms. Accompanying the offshore issuance has been growth in corporate deposits in the domestic banking system, which are vulnerable to withdrawal in the event of corporate distress.
- The growing stock of emerging market corporate debt securities has been absorbed by asset managers whose main reason for buying them has been the perception of stronger economic fundamentals of emerging markets.

The reversal of all three elements during the summer of 2013 put emerging economy financial markets under severe stress. When the current lull in global financial conditions is eventually broken by tighter U.S. dollar funding conditions due to Federal Reserve monetary tightening, the vulnerabilities are likely to be exposed once more. Given the elements that have underpinned the second phase of global liquidity, the crisis dynamics in the emerging economies would then have the following elements:

- 1 Steepening of local currency yield curve,
- **2** Currency depreciation, corporate distress, and runs of wholesale corporate deposits from the domestic banking system,
- **3** Decline in corporate capital expenditures feeding directly into a slow-down in economic growth,
- **4** Asset managers cutting back positions in emerging market economy corporate bonds citing slower growth in the emerging economies, and
- **5** Back to step 1, thereby completing the loop.

The distress dynamics sketched out here have some unfamiliar elements. We normally invoke either leverage or maturity mismatch when explaining crises, and the usual protagonists in the crisis narrative are banks or other financial intermediaries. In contrast, this scenario has asset managers at its heart. We find this unsettling, as long-only investors are meant to be benign, not create vulnerability. They are routinely excluded from the list of "systemic" market participants.

However, the distinction between leveraged institutions and long-only investors matters less if they share the same tendency toward procyclicality. Asset managers are answerable to the trustees of the fund who have given them their mandate. In turn, the trustees are themselves agents vis-à-vis the ultimate beneficiaries. In this way, asset managers lie at the end of a chain of principal-agent relationships that may induce restrictions on their discretion to choose their portfolio. Frequently, the trading restrictions are based on measures of risk used by banks and other leveraged players. As such, their behavior may exhibit the same type of procyclical risk-taking that banks are known for. The uncomfortable lesson is that asset managers may not conform to the text-book picture of long-term investors, but instead may have much in common with banks in amplifying shocks.

In addition, the large weight of the asset management sector in the financial system will ensure that any tendency toward procyclicality will be felt more broadly. The recent report by the U.S. Treasury's Office of Financial Research (OFR 2013) estimates that the top five asset managers (BlackRock, Vanguard, State Street, Fidelity, and Pimco) have combined assets under management of

\$12 trillion, while the top 10 have \$18 trillion. As large as these figures are, they may underestimate total exposures to risk assets in that "assets under management" refers to equity, not total assets of these entities. Not much is known about the effective leverage of the asset management sector, but the leverage may be expected to be modest in the aggregate.

Given the potential for procyclical actions and the sheer size of the asset management sector, the usual indicators of vulnerability that were designed and back-tested for past crises (many of which are bank-driven events) will no longer be very useful. In particular, the crisis indicators that were developed by reference to the first phase of global liquidity will be of little use during the second phase. For instance, it would be easy for some policymakers to be lulled into a false sense of security by seeing that banking sector leverage is lower now than it was before the Lehman Brothers bankruptcy. As always, the challenge should be to anticipate the next crisis rather than look back to the past crisis, but accountability exercises usually address known past weaknesses, rather than asking where the new dangers are.

What then are the useful signals for vulnerability during the second phase of global liquidity?

Tracking the amounts outstanding of corporate bonds and the yields on such bonds would be a good first step. Tracking offshore issuance by emerging market borrowers may be particularly informative in gaining a sense of the currency mismatch on the consolidated balance sheet.

There is one further idea, which harks back to the classic theme of measuring global monetary aggregates. This brings us back full circle to "global liquidity" in the title. The key insight is that any corporate bond issuance activity will leave an imprint on the domestic banking system. Since the firm will be issuing more debt during periods of permissive financial conditions in international capital markets, increased borrowing in international capital markets will coincide with greater holdings of cash as deposits in the banking system or shortterm instruments in the shadow banking system.4

Thus, an indirect way to track the activity of corporates who straddle the border is to examine the fluctuations in a monetary aggregate consisting of the corporate deposits and other claims of the nonfinancial corporate sector on the domestic banking system.

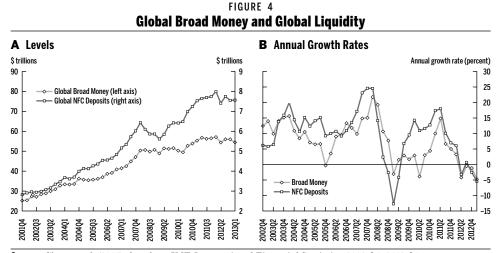
In recent work with some coauthors,<sup>5</sup> I have examined the properties of such an aggregate by constructing a global monetary aggregate that consists only of claims of nonfinancial corporates. The procedure is as follows. For each country j, we take the deposits of nonfinancial corporates in the banking system from the information that is used to compile the IMF's International Financial Statistics (IFS). Having obtained corporate deposits  $L_j$  for each country, we convert the sum into U.S. dollars and then add up across countries. The resulting series is dubbed GL for global liquidity. In other words, GL is defined as follows:

$$GL = \sum_{i} \frac{L_{i}}{\text{Price of U.S. dollars in currency of country } j}$$
 .

The study of global monetary aggregates echoes the project outlined by McKinnon (1982), but with a very different rationale. McKinnon proposed a global monetary aggregate in a monetarist framework with stable demand for global money due to the possibility of substitution between currencies. For us, the role of the money stock serves as an indirect indicator of global credit conditions when the cross-border activity of nonfinancial firms makes the direct measurement of corporate credit through standard locational measures of external indebtedness less meaningful.

We see from Figure 4 that the global liquidity measure displays a highly procyclical pattern, tracking the upswing before the global financial crisis, the sharp decline with the onset of the global financial crisis, and then the subsequent recovery afterwards.

In Figure 4, the sharp fluctuations in the global liquidity measure reflect, in part, the exchange rate movements of the U.S. dollar vis-à-vis other currencies. The sharp decline in the global liquidity measure during the 2008 financial crisis is explained in part by the rapid appreciation of the U.S. dollar that coincided with the deleveraging pressures that hit borrowers around the world. In



Source: Chung et al. (2014), data from IMF International Financial Statistics, 2002:Q4-2013:Q1.

turn, the bounceback in the global liquidity measure reflects, in part, the appreciation of emerging economy currencies in the aftermath of the crisis. By using the U.S. dollar as the numeraire, the fluctuations in GL due to exchange rate changes move in the same direction as the local currency quantities. So, the global liquidity aggregate reflects the reinforcing interaction of the exchange rate and the local currency monetary aggregates.

Chung et al. (2014) show that the global liquidity aggregate GL comoves strongly with global activity indicators, such as global exports, imports, and GDP growth. Further investigations may reveal how much GL tells us about vulnerability to crises.

## REFERENCES

- Bank for International Settlements. 2011. "Global Liquidity—Concept, Measurement, and Policy Implications." CGFS Papers 45, Committee on the Global Financial System. http://www.bis.org/publ/cgfs45.pdf
- Bruno, Valentina, and Hyun Song Shin. 2013. "Capital Flows, Cross-Border Banking, and Global Liquidity." NBER Working Paper 19038.
- Caruana, Jaime. 2013a. "Global Liquidity: Where Do We Stand?" Speech at the Bank of Korea Annual Conference, Seoul, June 4. http://www.bis.org/speeches/sp130604.pdf
- Caruana, Jaime. 2013b. "Debt, Global Liquidity and the Challenges of Exit." Speech at 8th FLAR-CAF, Cartagena, Colombia, July 8. http://www.bis.org/speeches/sp130708.pdf
- Chung, Kyuil, Jong Eun Lee, Elena Loukoianova, Hail Park, and Hyun Song Shin. 2014. "Global Liquidity through the Lens of Monetary Aggregates." IMF Working Paper 14/9. https://www.imf.org/external/pubs/ft/wp/2014/wp1409.pdf
- Chen, Sally, Philip Liu, Andrea Maechler, Chris Marsh, Sergejs Saksonovs, and Hyun Song Shin. 2012. "Exploring the Dynamics of Global Liquidity." IMF Working Paper, 12/246. http://www.imf.org/external/pubs/ft/wp/2012/wp12246.pdf
- Committee on International Economic Policy and Reform. 2013. "Banks and Capital Flows: Policy Challenges and Regulatory Responses." http://www.brookings.edu/research/ reports/2012/09/ciepr-banks-capital-flows
- Hattori, Masazumi, Hyun Song Shin, and Wataru Takahashi. 2009. "A Financial System Perspective on Japan's Experience in the Late 1980s." Bank of Japan IMES Discussion Paper. http://www.imes.boj.or.jp/english/publication/edps/2009/09-E-19.pdf
- Krugman, Paul. 2013. "Rupee Panic." The Conscience of a Liberal blog, The New York Times, August 20. http://krugman.blogs.nytimes.com/2013/08/20/rupee-panic/
- McCauley, Robert, Christian Upper, and Agustín Villar. 2013. "Emerging Market Debt Securities Issuance in Offshore Centres." BIS Quarterly Review, September, pp. 22-23.
- McKinnon, Ronald I. 1982. "Currency Substitution and Instability in the World Dollar Standard." American Economic Review 72(3), pp. 320-333.

- Miyajima, Ken, M.S. Mohanty, and Tracy Chan. 2012. "Emerging Market Local Currency Bonds: Diversification and Stability." BIS Working Papers 391.
- Office of Financial Research. 2013. "Asset Management and Financial Stability." September. http://www.treasury.gov/initiatives/ofr/research/Documents/OFR\_AMFS\_FINAL .pdf
- Shin, Hyun Song. 2012. "Global Banking Glut and Loan Risk Premium." Mundell-Fleming Lecture, *IMF Economic Review* 60(2), pp. 155–192.
- Turner, Philip. 2013. "The Global Long-Term Interest Rate, Financial Risks, and Policy Choices in EMEs." Paper for the Inter-American Development Bank Meeting of Chief Economists of Central Banks and Finance Ministries, Washington, DC, October.

## **NOTES**

- 1 See also the speeches on the subject by Caruana (2013a, b) and the IMF working paper by Chen et al. (2012).
- 2 See, for instance, the report of the Committee on International Economic Policy and Reform (CIEPR 2013). I have previously characterized the first phase of global liquidity as a "banking glut" (Shin 2012). Bruno and Shin (2013) identify the leverage of global banks as the single global factor that drives financial conditions worldwide during the first phase.
- 3 See, for instance, Krugman (2013).
- 4 An example is Japan in the 1980s. Hattori, Shin, and Takahashi (2009) show that the rapid increase in broad money in Japan in the 1980s was due to corporate time deposits of large manufacturing firms recycling capital market funding.
- **5** Chung et al. (2014).