FRBSF ECONOMIC LETTER

2011-08

March 14, 2011

A CSIP NOTE

Life-Cycle Shocks and Income

BY KENNETH A. COUCH, MARY C. DALY, AND COLIN GARDINER

Unexpected events such as job displacement, disability, and divorce can have negative effects on individual and family income. For many families, social insurance provided by the government plays an important role in buffering the impact of these shocks. However, on average, Americans depend more on private resources rather than the public sector to insure against these losses.

Life-cycle shocks such as job loss, disability, and divorce can have large effects on individual and household economic well-being. Understanding these impacts is important for designing and maintaining an adequate social safety net. In this *Economic Letter*, we examine how these shocks affect family income. We trace the path of total family income before and after job displacement, the onset of a disability, or divorce. We then examine the components of total family income, including labor earnings, transfer payments, and other income, and look at how each responds to these shocks. We find several important patterns. The U.S. social safety net helps mitigate the impact of these shocks, but on average offsets only a portion of the losses. Private actions, including drawing on savings or increased employment of other family members, also play an important role in offsetting income losses following shocks. The combination of public and private measures significantly offsets losses in total family income, even when an individual's earnings fall severely as a result of a shock.

Data and methods

To examine the income of individuals and families following a shock, we use biennial data from 1989 to 2007 from the Panel Study of Income Dynamics, a nationally representative survey. The Panel Study follows individuals over the course of their lives, allowing researchers to track changes in income associated with life-cycle shocks. We study individuals classified either as head of family or spouse who experience job loss, disability, or divorce, tracking their individual and family income for up to six years before and after the onset of a shock.

To ensure that we capture the effects of the three relevant life-cycle shocks rather than changes in income associated with education or retirement, we consider individuals from ages 25 to 61 who are neither full-time students nor retired. From this sample, we identify individuals who have experienced one of three shocks:

- Job displacement or loss due to a layoff or because the employer closes, changes ownership, or relocates after the employee has accumulated two years of job tenure.
- Disability in which a work limitation is reported for four consecutive years.
- Divorce.

Life-cycle events and income: Comparative results

Table 1 shows the path of average income from six years before to six years after job displacement, disability, or divorce. The table breaks out both an individual's own earnings from labor and total family

earnings for those in our sample who experience one of the three life-cycle shocks. Six years before a shock, there is little difference in own earnings or total family income of individuals who lose a job or get a divorce. With disability though, both own labor earnings and total family income are lower six years before the shock. This is consistent with previous research showing that work-limiting disabilities are associated with lower socioeconomic status (Burkhauser and Daly 1994, 1998).

Table 1 Life-cycle shock effects on income levels (Mean values in 2007 dollars)				
	6 years prior	Event	6 years after	
Job displacement				
Own labor	\$43,325	\$35,679	\$30,966	
Total family	78,104	68,886	76,059	
Disability				
Own labor	31,526	30,069	29,178	
Total family	63,497	72,919	73,860	
Divorce				
Own labor	39,119	42,465	43,749	
Total family	76,772	61,682	77,393	

Job displacement, disability, and divorce have significantly different effects on income in the year a shock occurs. Not surprisingly, earnings from an individual's own labor fall in the year a job is lost. This decline flows through to total family income which, on average, falls by an even greater amount than own labor earnings. In the case of disability, own labor earnings drop on average less than for job displacement. More striking though, total family income is actually larger in the year of the shock than six years earlier, a notable contrast with the income losses associated with job displacement. With divorce, own labor earnings increase, but total family income falls, consistent with the breakup of the family and loss of potential contributions from a second earner.

Job displacement, disability, and divorce have significantly different effects six years after a shock. For those who experience job displacement or disability, own earnings continue to fall in the years following the shock. The declines are largest for those who lose a job. Six years after displacement, average earnings have fallen so far that they are near the earnings of those who became disabled. By contrast, for those who divorce, own labor earnings continue to grow. The pattern is different for total family income. Six years after a shock, average total family income has mostly recovered or surpassed what it was at the time of the shock. For job losers, total family income recovers in the six years following displacement, although not fully. For those with disabilities, total family income rises six years after onset. The most dramatic change comes for those who divorce. Their total family income surpasses the pre-shock level.

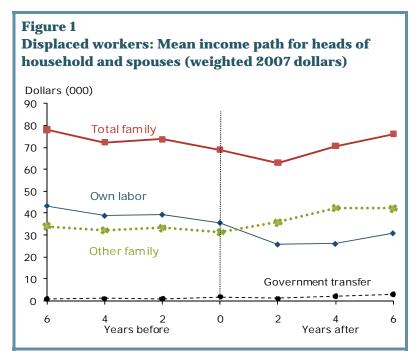
Life-cycle events and income: A closer look

To better understand the dynamics of income after a life-cycle shock, we look at changes from survey to survey, or every two years. We also dig deeper into the components of total family income and track changes in government transfer payments and labor earnings of other family members.

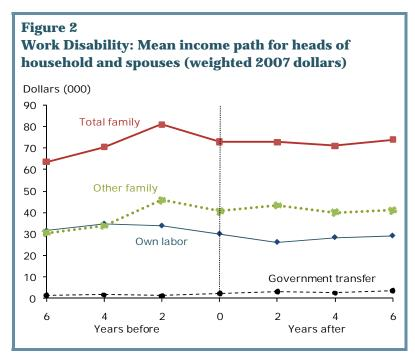
Job loss

Figure 1 plots how job displacement affects an individual's own labor earnings, other sources of income, and total family income in the years leading up to and following a shock. Both own earnings and total family income trend down in the years leading up to job loss. This could be because the employment situation is growing tenuous for these individuals prior to actual displacement. Following the job loss, the decline becomes far more pronounced.

The change in mean labor income for a job loser in the two years after



displacement is approximately \$9,800. However, the drop in labor income is offset both in the near and long term. In the near term, government transfer income, largely unemployment insurance, increases on average about \$840 from the prior period, partially offsetting the earned income losses. More importantly, increased earnings of other family members, known as the added worker effect, greatly cushion the near-term fall in family income and contribute to its growth two to six years following displacement. Other family income grows by about \$11,000 from the year of displacement to four years after. While total family income has almost fully recovered six years after the shock, the displaced worker's own labor income is at a permanently lower level. Furthermore, the response of other family members to job loss is the greatest buffer for family income. More detailed research on prime-aged and older workers confirms the pattern shown here, but also shows the drop in own earnings becomes much



larger with age (Couch and Placzek 2010 and Couch et al. 2009).

Work-limiting disability

As Figure 2 shows, the pattern of income changes associated with disability is different from the pattern for job displacement. By the time an individual reports being disabled, most income adjustments have already occurred. For example, four years before the onset of disability, earnings of other family members increase and total family income rises. Two years before disability, own labor earnings begin to fall and government transfer income begins to rise. By the time the shock occurs, these adjustments are

complete. Total family income and its components remain relatively stable over the remainder of the sample period.

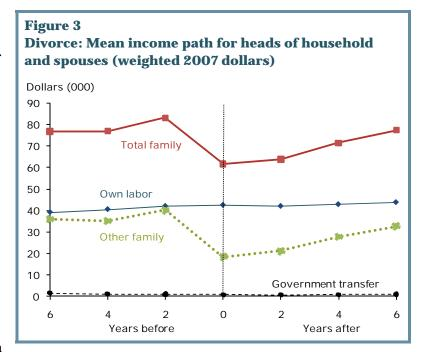
Around the time of shock, mean labor income falls by \$3,924. This drop is almost completely offset by the combined increase in government transfer income of \$945 and in other family income of \$2,798. In the two years following disability, other family income and total family income stabilize, while labor income bottoms out and government transfer income continues to grow. Mean government transfer income, mostly Social Security Disability Insurance, increases to \$3,204, its highest level, two years after the shock. For the average family, the reduction in earnings due to the onset of a work-limiting disability of one family member is offset by increased income from other family members.

Divorce

As Figure 3 shows, divorce has the most distinct family income path of the three life-cycle events. Unlike job loss and disability, by definition divorce results in a splitting of family income. The drop in family

income is large, but it is should be viewed as a mechanical result of the economic separation of the two parties. For that reason, we see the same pattern in other family income. The upward trajectory of total family income experiences a sharp one-time downward shift in the year of divorce, falling by an average of \$21,397. It then resumes its growth.

Family income never returns to the pre-divorce level, but it does recover a majority of the lost ground. The growth of total family income after divorce is due in part to a steady increase in own labor income, even during the divorce. The dissolution of a



marriage doesn't generally impair an individual's ability to work. After divorce, recovery of income from other family members ultimately restores most of the lost total family income. This is largely due to remarriage and reestablishment of a two-income family. Government transfer income is relatively unaffected by divorce.

Conclusion

Over a life cycle, unexpected events frequently occur. Work-limiting disabilities, job losses, and divorces generally have damaging economic effects. For the most part, individuals and families respond to these shocks privately. In the case of families whose principal income earner becomes disabled, other family members increase their income from labor to offset lost earnings. On average, job displacement permanently reduces an individual's earnings. However, other family members respond by increasing their work activity. Similarly, prime-aged workers on average make up for the large earnings loss that typically follows divorce by adding income from new family partners. Social safety net insurance is

important in mitigating the circumstances of those who experience the most severe unexpected lifecycle shocks, such as an incapacitating disability. However, on average, most post-shock family income comes from the earnings of family members. If a life-cycle shock causes the principal earner to lose income, other family members take up all or most of the slack by increasing their own earnings. The data suggest that Americans depend mostly on their own families for the resources necessary to weather unexpected economic events.

Kenneth A. Couch is an associate professor of economics at the University of Connecticut.

Mary C. Daly is a vice president in the Economic Research Department of the Federal Reserve Bank of San Francisco.

Colin Gardiner is a research associate in the Economic Research Department of the Federal Reserve Bank of San Francisco.

References

- Burkhauser, Richard V., and Mary C. Daly. 1994. "The Economic Consequences of Disability: A Comparison of German and American People with Disabilities." *Journal of Disability Policy Studies* 5(1), pp. 25–52. http://dps.sagepub.com/content/5/1/25.short
- Burkhauser, Richard V., and Mary C. Daly. 1998. "Disability and Work: The Experiences of American and German Men." FRBSF Economic Review 1998-2, pp. 17–29. http://www.frbsf.org/econrsrch/econrev/98-2/17-29.pdf
- Couch, Kenneth A., Nicholas A. Jolly, and Dana W. Placzek. 2009. "Earnings Losses of Older Displaced Workers: A Detailed Analysis using Administrative Data." *Research on Aging* 21(1), pp. 17–40. http://roa.sagepub.com/content/31/1/17.abstract?rss=1
- Couch, Kenneth A., and Dana W. Placzek. 2010. "Earnings Impacts of Job Displacement Revisited." *American Economic Review* 100(1), pp. 572–589. http://pubs.aeaweb.org/doi/pdfplus/10.1257/aer.100.1.572

Recent issues of FRBSF Economic Letter are available at http://www.frbsf.org/publications/economics/letter/

2011-07	Long-Run Impact of the Crisis in Europe: Reforms and Austerity Measures http://www.frbsf.org/publications/economics/letter/2011/el2011-07.html	Nechio
2011-06	Could We Have Learned from the Asian Financial Crisis of 1997-98? http://www.frbsf.org/publications/economics/letter/2011/el2011-06.html	Hale
2011-05	What Is the New Normal Unemployment Rate? http://www.frbsf.org/publications/economics/letter/2011/el2011-05.html	Weidner / Williams
2011-04	Do Initial Claims Overstate Layoffs? http://www.frbsf.org/publications/economics/letter/2011/el2011-04.html	Hobijn / Sahin
2011-03	Estimating the Macroeconomic Effects of the Fed's Asset Purchases http://www.frbsf.org/publications/economics/letter/2011/el2011-03.html	Chung / Laforte / Reifschneider / Williams

CSIP Notes are published occasionally by the Center for the Study of Income and Productivity.

Opinions expressed in *FRBSF Economic Letter* do not necessarily reflect the views of the management of the Federal Reserve Bank of San Francisco or of the Board of Governors of the Federal Reserve System. This publication is edited by Sam Zuckerman and Anita Todd. Permission to reprint portions of articles or whole articles must be obtained in writing. Please send editorial comments and requests for reprint permission to Research.Library.sf@sf.frb.org.