Discussion of 'Endogenous Technology Adoption and R&D as Sources of Business-Cycle Persistence" by Anzoategui, Comin, Gertler, and Martinez

> Robert E. Hall Hoover Institution and Department of Economics Stanford University NBER

Conference on Macroeconomics and Monetary Policy San Francisco Federal Reserve Bank 4 March 2016

### THE PAPER...

makes the case that a slowdown in R&D spending and adoption of new technologies, resulting from the crisis, accounts for a lot of the persistent shortfall in TFP and thus in output over the past 8 years

### The paper...

makes the case that a slowdown in R&D spending and adoption of new technologies, resulting from the crisis, accounts for a lot of the persistent shortfall in TFP and thus in output over the past 8 years

According to this view, productivity, like the capital stock, is a slow-moving state variable that accounts for the persistent effects of a crisis

### THE PAPER...

makes the case that a slowdown in R&D spending and adoption of new technologies, resulting from the crisis, accounts for a lot of the persistent shortfall in TFP and thus in output over the past 8 years

According to this view, productivity, like the capital stock, is a slow-moving state variable that accounts for the persistent effects of a crisis

The current version of the paper is sketchy on the empirical foundations; it lavishes most of its effort on a general-equilibrium model with all the usual DSGE complications plus endogenous technical progress

### FIRST EMPIRICAL QUESTION

How big was the shortfall in R&D spending following the crisis in 2008?

### FIRST EMPIRICAL QUESTION

How big was the shortfall in R&D spending following the crisis in 2008?

Answer: surprisingly small

### FIRST EMPIRICAL QUESTION

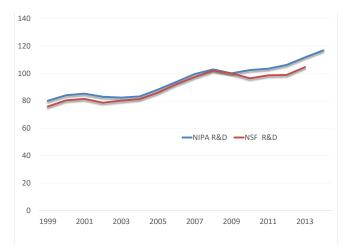
How big was the shortfall in R&D spending following the crisis in 2008?

Answer: surprisingly small

Also true of software, but large cutbacks in equipment and structures investment

.

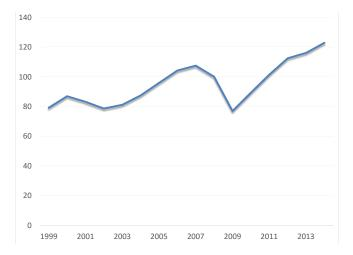
# INDEXES OF REAL R&D SPENDING, NIPA AND NSF



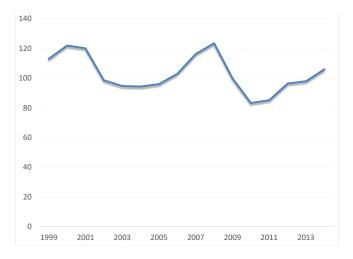
### INDEX OF REAL SOFTWARE SPENDING, NIPA



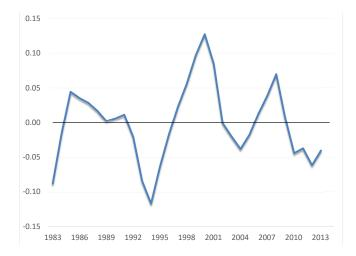
### INDEX OF REAL EQUIPMENT SPENDING, NIPA



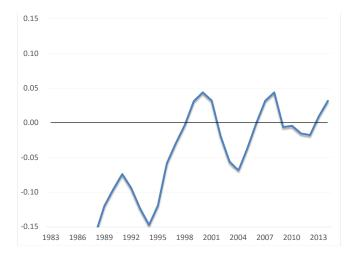
## INDEX OF REAL NON-RESIDENTIAL STRUCTURES SPENDING, NIPA



## FIG 2 OF THE PAPER: DEPARTURES OF REAL PER-CAPITAL R&D SPENDING FROM TREND



# Alternative version of Fig 2: NIPA spending, trend from 1999 only



## SECOND EMPIRICAL QUESTION: CYCLICAL EFFECTS ON ADOPTION

Based on regressions,

$$\Delta \log \frac{m_{i,t}}{1 - m_{i,t}} = \alpha_i + G(lag_{i,t}) + \beta \hat{y}_t + \epsilon_{i,t}$$

## SECOND EMPIRICAL QUESTION: CYCLICAL EFFECTS ON ADOPTION

Based on regressions,

$$\Delta \log \frac{m_{i,t}}{1 - m_{i,t}} = \alpha_i + G(lag_{i,t}) + \beta \hat{y}_t + \epsilon_{i,t}$$

No discussion of identification—doesn't a spontaneous increase,  $\epsilon_{i,t},$  raise real GDP,  $\hat{y}_t$ ?

## SECOND EMPIRICAL QUESTION: CYCLICAL EFFECTS ON ADOPTION

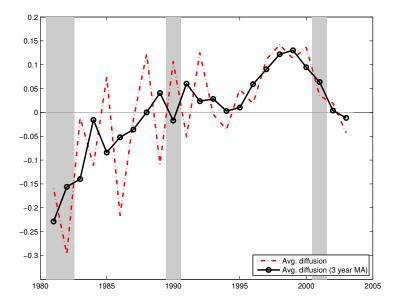
Based on regressions,

$$\Delta \log \frac{m_{i,t}}{1 - m_{i,t}} = \alpha_i + G(lag_{i,t}) + \beta \hat{y}_t + \epsilon_{i,t}$$

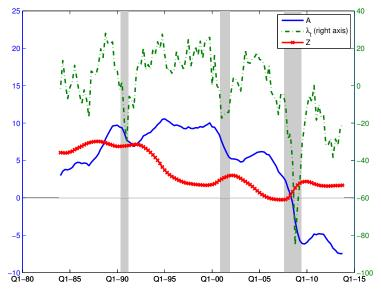
No discussion of identification—doesn't a spontaneous increase,  $\epsilon_{i,t},$  raise real GDP,  $\hat{y}_t?$ 

Really hard to find any confirmation in Fig 3

## Adoption in the US



## DECOMPOSITION OF ENDOGENOUS TECHNOLOGY



## CLOSE TO STABLE R&D SPENDING, BUT SLOWER ADOPTION POST-CRISIS

Leading-edge firms continue to innovate, but others fall behind

## CLOSE TO STABLE R&D SPENDING, BUT SLOWER ADOPTION POST-CRISIS

Leading-edge firms continue to innovate, but others fall behind Higher effective cost of capital is a primary reason for the lag