# FRBSF ECONOMIC LETTER

2016-22

July 18, 2016

## **Fed Policy Liftoff and Emerging Markets**

by Julia Bevilaqua and Fernanda Nechio

Following reports in 2015 that the Federal Reserve would likely begin to raise the short-term policy interest rate—after seven years of near-zero levels—net capital outflows from emerging economies intensified. Many of these countries also experienced large currency depreciations. These developments were similar to those following reports in 2013 about the possible tapering of the Fed's asset purchases. Furthermore, in both episodes, financial market reactions varied across these developing economies according to each country's own economic situation.

In a globalized world where investments can move freely from one country to another, changes in the course of one country's monetary policy can also affect other economies. One salient example is the global fallout following reports in 2013 that the Fed might be concluding its unconventional purchases of government securities. Markets reacted strongly to the Federal Reserve's first communication that it could consider scaling back, or tapering, its purchases. This so-called taper tantrum prompted investors to pull back from riskier assets, including those from emerging economies. During that episode, the emerging markets with weaker economic fundamentals faced larger currency depreciations.

More recently, the Federal Reserve raised its policy rate after keeping it at its effective lower bound for seven years. The "liftoff" of the policy rate was the first step towards normalizing U.S. monetary policy (Federal Reserve Board 2014), and it had the potential to affect other economies, similar to the tapering of asset purchases.

In this *Economic Letter* we evaluate how emerging market currencies performed following the liftoff news. We find that the reactions echoed the patterns observed in 2013: As the U.S. stepped closer to monetary policy normalization, currencies depreciated more for those countries with weaker economic conditions.

### Recent changes to U.S. monetary policy and the effects on emerging economies

As a response to the global financial crisis and the ensuing recession of late 2007 through mid-2009, the Federal Reserve lowered its policy rate to near zero in December 2008, where it remained until December 2015. During that period, the Fed made wide use of unconventional monetary policies, such as large-scale asset purchases and active use of communication, to shape expectations about future interest rate policy and to provide additional stimulus to the economy (Carvalho, Hsu, and Nechio 2016).

Financial market participants closely follow Federal Reserve announcements and news releases. Based on these communications, they reassess and update their own expectations about the future course of U.S. monetary policy. Therefore, markets tend to react to Fed communications even before the policy action has taken place.

An example of one such episode was in May 2013, when markets reacted strongly the first time Fed officials mentioned a possible curtailment of its large-scale asset purchase program. In particular, following then-Chairman Ben Bernanke's May 22 congressional testimony about the possibility that the Fed would begin scaling back these purchases (Bernanke 2013)—a reduction widely known as tapering—market participants revised their beliefs about when the central bank would begin normalizing its highly accommodative monetary policy (Bauer and Rudebusch 2013).

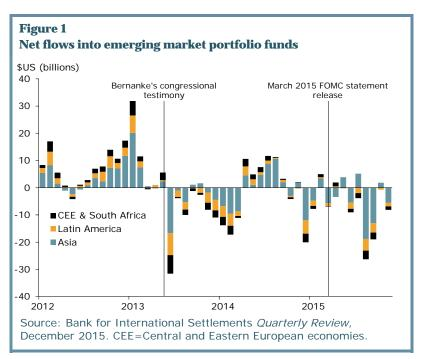
These changes in policy expectations led to a lower tolerance for risk among market participants and a downward reassessment of the probable returns from investing in emerging market economies. The taper scare prompted an overall drop in investment in riskier assets, including assets from emerging economies (Powell 2013). The effects on those economies, however, appeared to be related to each country's economic condition. In particular, countries with larger external and internal imbalances during the low interest rate period faced larger currency depreciations when interest rate expectations began rising for advanced economies (Nechio 2014).

Despite the end of further asset purchases by 2014, U.S. monetary policy remained highly accommodative given the large size of the Fed's balance sheet and the near-zero federal funds rate. The funds rate stayed near zero until December 2015, when the Federal Open Market Committee (FOMC) voted to raise it, an episode known as liftoff. As with the tapering of asset purchases, the Fed had signaled the conditions under which it would raise the policy rate before doing so. It stressed that the decision would be data-dependent, that is, liftoff would only start when economic conditions proved appropriate. These changes to the FOMC statements began in March 2015, long before actual liftoff. They were largely interpreted as the first signs that the liftoff date was near, and markets moved on the growing expectation that those conditions were approaching (for example, see Federal Reserve Board 2015a,b).

During the months that followed the March 2015 statement, emerging economies faced sharp retrenchments of capital flows. Figure 1 depicts monthly net capital flows for emerging market economies in three geographic regions: Asia, Latin America, and the combined Central and Eastern Europe and

South Africa. The figure shows that these sizable adjustments affected each region to a different degree.

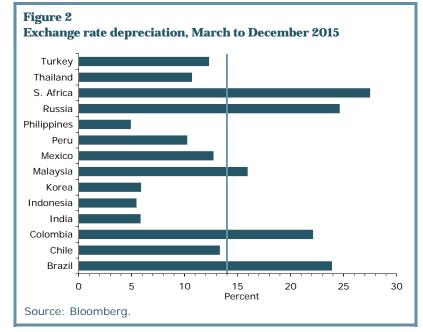
At the same time, similar to 2013, many emerging market economies experienced depreciations of their currencies. Figure 2 shows the currency depreciation between March and December 2015 for Brazil, India, Indonesia, Turkey, South Africa, Korea, Malaysia, the Philippines, Thailand, Chile, Mexico, Colombia, Peru, and Russia. The vertical line in Figure 2 indicates the average depreciation for the countries in our sample. While all of these countries' currencies lost value during that time, the size of the



depreciation varied substantially across the economies, with some countries below and others above the average. The patterns are qualitatively similar when we calculate currency depreciations following the FOMC meetings from April to July.

### Weak fundamentals and currency depreciation

Changes to the policy rate in the United States, as well as in other major advanced economies, can affect borrowing costs for emerging economies. For example, some investors who would otherwise choose



to invest in emerging countries may instead decide to invest in the United States if the returns are relatively more favorable.

International finance research has shown that capital losses and their effects on exchange rates depend not only on external factors but also on domestic macroeconomic fundamentals (for example, see Forbes and Warnock 2012 and Edwards 2007). In particular, so-called sudden stops in capital flows can reflect disappointment in a country's domestic economic growth or concerns about its growing internal and external imbalances.

To evaluate whether a country's economic conditions relate to its currency depreciation, we focus on two widely used measures: fiscal balance to assess a country's internal conditions, and current account balance to measure its external balance. The fiscal balance is defined as the difference between government revenue and expenditures, whereas the current account balance encompasses a country's trade balance, measured as exports minus imports, as well as international cash transfers and earnings on foreign investments minus payments on foreign investments. Thus, a fiscal deficit, or negative fiscal balance, reflects an increase in public borrowing. Likewise, a current account deficit implies that a country consumes and invests more outside its borders than it produces, accumulating a negative net foreign asset position with other countries.

In general, debt defaults are more likely when the cost of servicing debt is greater. For an emerging economy, all else equal, the debt servicing cost rises with the size of external and internal imbalances. In particular, increases in overall debt obligations or declines in the resources available to pay them off typically jeopardize the perception among global investors that a country will be able to honor its outstanding liabilities. This may generate a lower assessment of expected investment returns, fueling a retrenchment of capital inflows and putting downward pressure on the national currency.

Currency depreciation may exacerbate a country's credit difficulties. While it may initially make a country's exports more competitive, it can also boost inflation. Fighting inflation may require tighter monetary policy through higher interest rates, which could reduce economic growth. Currency depreciations also limit a country's ability to pay back debt denominated in foreign currencies.

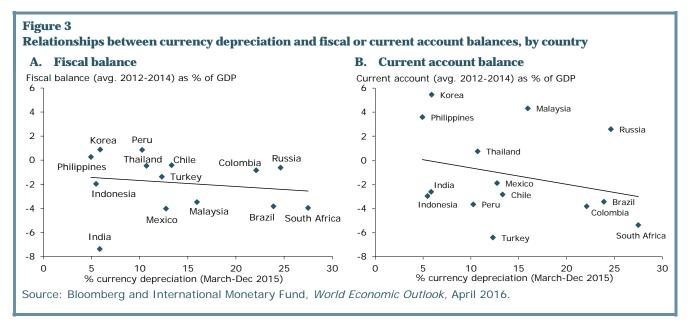


Figure 3 depicts the relationships between exchange rates and economic conditions for the same set of emerging economies shown in Figure 2. In particular, we compare each country's currency depreciation from March to December 2015—the time that could have been affected by Fed communications about policy rate liftoff—with its fiscal and current account balances between 2012 and 2014. Panel A shows exchange rate depreciations and average fiscal balances as percentages of gross domestic product. Similarly, panel B shows depreciations and the average current account balance. Each panel also includes a trend line that reflects the best fit between the two data sets.

Figure 3 shows negative relationships between countries' currency depreciations and their fiscal and current account balances. These two panels imply that, on average, a country with a weaker fiscal or external position in the years before the liftoff news experienced a larger currency depreciation when compared with its counterparts with smaller deficits or surpluses. The patterns are confirmed by a correlation of -0.2 between depreciations and fiscal balances and -0.3 between depreciations and current account balances.

Our results suggest that the magnitude of the currency depreciations for individual countries depends in part on their fundamentals. Countries with larger fiscal or current account deficits also experienced above-average depreciation of their currencies. These findings, together with those of Nechio (2014), suggest that, as the United States approached monetary policy normalization—either by unwinding its asset purchase programs or by approaching liftoff of the policy rate—emerging economies faced sizable capital losses and currency depreciations. Throughout this period, though, we find countries with worse fundamentals were on average more sensitive to the changes.

Of course, other domestic macroeconomic variables and other external factors are important for determining emerging countries' economic conditions. For example, Eichengreen and Gupta (2015) have shown that following the 2013 taper tantrum, the size and liquidity of countries' financial markets also correlated positively with the size their currency depreciations. In addition, the recent slowdown in the Chinese economy and the ensuing decline in commodities prices—which were roughly concurrent with the U.S. policy normalization news—also affected many of the emerging market economies in our sample. China is a major trading partner with some of these countries, while others have economies highly

dependent on commodity exports. Moreover, some countries also faced domestic challenges (IMF 2016). These conditions were likely to also have played a role in the reversal of capital flows and currency depreciations in 2015.

#### Conclusion

International capital flows are related to both external factors and a country's internal fundamentals. While monetary policies in developed economies affect investor decisions, domestic economic conditions also play a role in shaping a country's investment flows. Declines in net capital flows to emerging economies intensified following news about the tapering of U.S. asset purchases in 2013, and again more recently following the prospect of the U.S. policy rate liftoff. However, on both occasions, variations in financial market reactions appear to have been related to differences in each country's economic conditions.

*Julia Bevilaqua is a research associate in the Economic Research Department of the Federal Reserve Bank of San Francisco.* 

*Fernanda Nechio is a senior economist in the Economic Research Department of the Federal Reserve Bank of San Francisco.* 

#### References

- Bauer, Michael, and Glenn Rudebusch. 2013. "Expectations for Monetary Policy Liftoff." *FRBSF Economic Letter* 2013-34 (November 18). <u>http://www.frbsf.org/economic-research/publications/economic-letter/2013/november/federal-funds-rate-liftoff-increase-monetary-policy/</u>
- Bernanke, Ben. 2013. "The Economic Outlook." Testimony before the Joint Economic Committee, U.S. Congress, Washington, DC, May 22. <u>http://www.federalreserve.gov/newsevents/testimony/bernanke20130522a.htm</u>
- Carvalho, Carlos Viana de, Eric Hsu, and Fernanda Nechio. 2016. "Fed Communication and the Zero Lower Bound." FRBSF Economic Letter 2016-21 (July 11). <u>http://www.frbsf.org/economic-research/publications/economic-letter/2016/july/fed-communication-and-zero-lower-bound/</u>
- Edwards, Sebastian. 2007. "Capital Controls, Capital Flow Contractions, and Macroeconomic Vulnerability." *Journal* of International Money and Finance 26(5).
- Eichengreen, Barry, and Poonam Gupta. 2015. "Tapering Talk: The Impact of Expectations of Reduced Federal Reserve Security Purchases on Emerging Markets." *Emerging Markets Review* 25, pp. 1–15.
- Federal Reserve Board of Governors. 2014. "Press Release," September 17. http://www.federalreserve.gov/newsevents/press/monetary/20140917c.htm
- Federal Reserve Board of Governors. 2015a. "Press Release," March 18. http://www.federalreserve.gov/newsevents/press/monetary/20150318a.htm
- Federal Reserve Board of Governors. 2015b. "Press Conference," June 17. http://www.federalreserve.gov/monetarypolicy/fomcpresconf20150617.htm
- Forbes, Kristin, and Frank Warnock. 2012. "Capital Flow Waves: Surges, Stops, Flight, and Retrenchment." *Journal* of *International Economics* 88(2).
- International Monetary Fund. 2016. "Understanding the Slowdown in Capital Flows to Emerging Markets." *World Economic Outlook*, Chapter 2 (April). <u>http://www.imf.org/external/pubs/ft/weo/2016/01/pdf/c2.pdf</u>
- Nechio, Fernanda. 2014 "Fed Tapering News and Emerging Markets." *FRBSF Economic Letter* 2014-06 (March 3). <u>http://www.frbsf.org/economic-research/publications/economic-letter/2014/march/federal-reserve-tapering-emerging-markets/</u>
- Powell, Jerome. 2013. "Advanced Economy Monetary Policy and Emerging Market Economies." Speech at the FRB San Francisco 2013 Asia Economic Policy Conference, San Francisco, CA, November 4. <u>http://www.federalreserve.gov/newsevents/speech/powell20131104a.htm</u>

# Recent issues of *FRBSF Economic Letter* are available at <u>http://www.frbsf.org/economic-research/publications/economic-letter/</u>

2016-21	Fed Communication and the Zero Lower Bound <u>http://www.frbsf.org/economic-research/publications/economic-</u> <u>letter/2016/july/fed-communication-and-zero-lower-bound/</u>	Carvalho / Hsu / Nechio
2016-20	Do Macro Variables Help Forecast Interest Rates? <u>http://www.frbsf.org/economic-research/publications/economic-</u> <u>letter/2016/june/do-macroeconomic-variables-help-forecast-interest-rates/</u>	Bauer / Hamilton
2016-19	Energy's Impact on Inflation Expectations <u>http://www.frbsf.org/economic-research/publications/economic-</u> <u>letter/2016/june/energy-prices-and-inflation-expectations/</u>	Cao / Shapiro
2016-18	China's IPO Activity and Equity Market Volatility <u>http://www.frbsf.org/economic-research/publications/economic-</u> <u>letter/2016/june/china-initial-public-offerings-and-market-volatility/</u>	Packer / Spiegel
2016-17	Household Formation among Young Adults <u>http://www.frbsf.org/economic-research/publications/economic-</u> <u>letter/2016/may/household-formation-among-young-adults/</u>	Furlong
2016-16	Economic Outlook: Springtime Is on My Mind http://www.frbsf.org/economic-research/publications/economic- letter/2016/may/economic-outlook-springtime-is-on-my-mind-sacramento- speech/	Williams
2016-15	Medicare Payment Cuts Continue to Restrain Inflation <u>http://www.frbsf.org/economic-research/publications/economic-</u> <u>letter/2016/may/medicare-payment-cuts-affect-core-inflation/</u>	Clemens / Gottlieb / Shapiro
2016-14	Aggregation in Bank Stress Tests <u>http://www.frbsf.org/economic-research/publications/economic-</u> <u>letter/2016/may/aggregating-data-in-bank-stress-test-models/</u>	Hale / Krainer
2016-13	The Elusive Boost from Cheap Oil <u>http://www.frbsf.org/economic-research/publications/economic-</u> <u>letter/2016/april/elusive-boost-from-cheap-oil-consumer-spending/</u>	Leduc / Moran / Vigfusson
2016-12	Data Dependence Awakens http://www.frbsf.org/economic-research/publications/economic- letter/2016/april/data-dependence-awakens-monetary-policy/	Pyle / Williams
2016-11	Differing Views on Long-Term Inflation Expectations <u>http://www.frbsf.org/economic-research/publications/economic-</u> <u>letter/2016/april/declining-market-long-term-inflation-expectations/</u>	Christensen / Lopez
2016-10	Do Local Bond Markets Help Fight Inflation? <u>http://www.frbsf.org/economic-research/publications/economic-</u> <u>letter/2016/march/domestic-currency-bond-markets-and-inflation/</u>	Rose / Spiegel
2016-09	How Much Does the EMU Benefit Trade? <u>http://www.frbsf.org/economic-research/publications/economic-</u> <u>letter/2016/march/trade-benefits-of-emu-european-economic-and-monetary-</u> <u>union/</u>	Glick / Rose

Opinions expressed in *FRBSF Economic Letter* do not necessarily reflect the views of the management of the Federal Reserve Bank of San Francisco or of the Board of **Governors of the Federal Reserve System.** This publication is edited by Anita Todd. Permission to reprint portions of articles or whole articles must be obtained in writing. Please send editorial comments and requests for reprint permission to Research.Library.sf@sf.frb.org.